

ISSN 2471-8211 | Open Access

**RESEARCH ARTICLE** 

Volume 3 - Issue 2 | DOI: http://dx.doi.org/10.16966/2471-8211.167

# Epidemiological Characteristics of Varicella in Yunyang County, Chongqing from 2013 to 2017

# Jiao Wei<sup>1-3</sup>, Mu Lihong<sup>1-3,\*</sup> and Huang Xueqin<sup>4</sup>

<sup>1</sup>School of Public Health and Management, Chongqing Medical University, China <sup>2</sup>Research Center for Medicine and Social Development, China <sup>3</sup>Innovation Center for Social Risk Governance in Health, Chongqing 400016, China <sup>4</sup>Department of Epidemiology, Yunyang Center for Disease Control and Prevention, China

\*Corresponding authors: Mu Lihong, Professor, Epidemiology of chronic diseases, epidemiology of infectious diseases Chongqing Medical University, No.1 Yixueyuan Road, Yuzhong District, Chongqing 400016, China, Tel: 13608360737; Fax: 023-68485008; E-mail: 1097123703@qq.com

Received: 27 Aug, 2018 | Accepted: 10 Sep, 2018 | Published: 17 Sep, 2018

**Citation:** Wei J, Lihong M, Xueqin H (2018) Epidemiological Characteristics of Varicella in Yunyang County, Chongqing from 2013 to 2017. J Epidemiol Public Health Rev 3(2): dx.doi.org/10.16966/2471-8211.167

**Copyright:** © 2018 Wei J, et al. This is an open-access article distributed under the terms of the Creative Commons Attribution License, which permits unrestricted use, distribution, and reproduction in any medium, provided the original author and source are credited.

#### Abstract

**Objective:** To study the epidemic situation of varicella in Yunyang County from 2013 to 2017, and to provide the scientific basis for establishing measures of prevention and control.

**Method:** The data of varicella cases were from China Information System for Diseases Prevention and Control, and varicella outbreaks were from National Management Information System for Public Health Emergency. Statistical analysis was performed with the use of Excel 2003 and descriptive epidemiological analysis was performed.

**Result:** 2854 cases of varicella were reported in Yunyang County from 2013 to 2017, with average annual incidence of 61.67/100,000 and annual incidence of 36.45/100,000 to 92.05/100,000, in which the highest rate was in 2015 and the lowest in 2014; varicella occurred in all 4 sub district and 38 villages and towns; cases occurred all year round but with more in spring and winter; most of the sufferers were between 5 and 14 years old and students, kindergarten children and scattered children were susceptible population of varicella, in which 2660 cases were reported in total, accounting for 93.20% of the total; male to female ratio was 1.2:1 and 2404 case were reported in population under 15 years old, accounting for 84.23% ( 2404/2854); 26 cases occurred in clusters, mainly of middle and primary schools and kindergartens. There are few genotyping studies on VZV clinical isolates and no reports on new clade typing in China and susceptible population aged 1 and above recommended to get varicella vaccine in vaccination schedule.

**Conclusion:** Most varicella outbreaks in Yunyang County occurred during winter and spring and students, kindergarten children and scattered children were high risk population of varicella. We should improve the living and learning environment of schools, knowledge so coverage rate of the first injection of varicella vaccine and maintain high coverage rate in children, as well as actively discuss about the second injection, in order to effectively control varicella situation and protect public health.

Keywords: Varicella; Epidemiological characteristics.

# Introduction

Varicella is a highly contagious acute respiratory disease caused by varicella zoster virus, and mainly composed of unilateral clustered varicella herpes [1]. The source of infection of varicella is patients with varicella and zoster virus, and the routes of transmission are air droplet, direct contact, rash rupture, mother-infant vertical transmission, etc.. Generally speaking, human beings are susceptible to varicella and will get certain immunity after being recovered. However, those antibodies fail to eliminate varicella zoster virus in ganglion of spinal dorsal root, so some patients may relapse with zoster virus [2-3]. Varicella, mostly occurred in children in kindergartens, has a serious effect on children's physical and psychological health. The incidence of varicella among children has increased in recent year by year in China, which not only cause social and economic loss, but also lead to some public health issues.

Yunyang County, located in northeast of Chongqing, the heart of the Three Gorges Region and the vital node of Yangtze River Economic Zone, covering an area of 3649 square kilometers, governing 42 towns (sub districts) and 478 villages (communities), has the largest population of 1.37 million among all counties in Chongqing. To



provide scientific basis for strategies and measures for varicella control and prevention, we performed analysis on epidemiological characteristics in Yunyang County from 2013 to 2017 by investigating the epidemic situation and flow-line characteristics.

# Materials and Methods

# Data source

The data of varicella cases were from China Information System for Diseases Prevention and Control, and data of varicella outbreaks were from National Management Information System for Public Health Emergency.

#### Standard of criterion

Diagnosed varicella cases that reported in China Information System for Diseases Prevention and Control were analyzed. More than 10 cases of varicella reported in one school or kindergarten within one week were regarded as varicella outbreak, which meets the criterion of reporting to National Management Information System for Public Health Emergency and inputting on Public Health Information System for National Monitoring Infectious Diseases [3].

# Quality control

Report cards of China Information System for Diseases Prevention and Control were checked to enrolled cases that were complete, accurate and logical. Incomplete cards were completed, and repeated cards were deleted.

# Analysis method

Case materials derived from China Information System for Diseases Prevention and Control and National Management Information System for Public Health Emergency were analyzed using Excel 2003, and epidemiological characteristics of varicella in Yunyang County from 2013 to 2017 were analyzed with the method of descriptive epidemiological analysis.

# Result

#### **General Situation**

The total number of varicella cases in Yunyang County from 2013 to 2017 was 2854 cases with annual incidence of 36.45/100,000 to 92.05/100,000, average annual incidence of 61.67/100,000, and with no death cases. The annual incidence rate was the highest in 2015, with a total of 875 cases reported. There were varicella outbreaks all year round. 26 clustered epidemic situations and 606 cases were reported in five years (Table 1).

#### Flow-line Characteristics

**Time distribution**: Varicella cases were reported in each month from 2013 to 2017 in Yunyang County with incidence peaks at May to June and November to December, accounting for 28.52% and 31.29% of the total annual cases respectively. The incidence of varicella was higher in Spring and Winter, and lowest during February and March, and August and September. Remarkable increase was found in the number of varicella cases during 2015, exceeding the peak in May and June from the other years (Figure 1).

**Regional Distribution:** Varicella cases were reported in 4 sub districts and 38 villages and towns of Yunyang County from 2013 to 2017, accumulating 2845 cases (9 cases with unidentified township). The total number of reported cases in the top ten regions was 1819 cases, accounting for 63.74% of the total cases in the county, as shown in figure 2.

**Age and Sex Distribution:** Among the reported varicella cases in Yunyang County from 2013 to 2017, male to female ratio was 1.2:1, 1534 and 1320 cases respectively. The youngest age of varicella cases was under 0 years old, and the oldest above 85 years old. The onset age mainly focused between 5-14 years old, with the highest incidence rate of 525.65/100,000 in 6-year-old group, and the second highest incidence rate of 500.37/100,000 in 9-year-old group (Table 2 and Figure 3).

**Occupational Distribution**: During 2013 and 2017, 2003 varicella cases were reported in students at Yunyang County, accounting for 70.18% (2003/2854); 307 cases in scattered children, accounting for 10.76% (307/2854); and 350 cases in kindergartens, accounting for 12.26% (350/2854). 2660 cases were reported in middle school students, scattered children, and kindergartens, accounting for 93.2%, (2660/2584); 12 in teachers; 27 in commercial services, 6 in medical personnel, 6 in laborer, 36 in farmer, 2 in herd, 3 in cadre staff, 53 in housework and waiting for business, 19 in unknown occupations and 22 in other occupations (Figure 4).

#### The clades of varicella

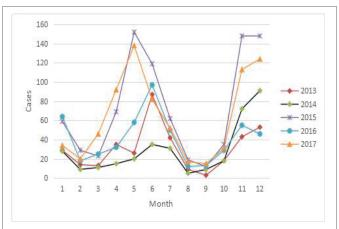
In 2010, a universal nomenclature for varicella-zoster virus (VZV) clades was established, which is very useful in the monitoring of viral evolution, recombination, spread and genetic diversity. The genotype distribution of VZV has obvious regional differences. The distribution of different genotype strains in different countries and regions is different. Europe, the United States, the Asian part of Russia and the eastern part of Australia are mainly clade1 and type 3 strains, The tropical areas. such as Africa, the Indian Peninsula, Central America and Western Australia are mainly clade type 4 and type 5 strains, and clade 2 type is mainly distributed in Japan. China has a large population, and the incidence of varicella and herpes zoster is also high, but there are few genotyping studies on VZV clinical isolates and no reports on new clade typing. According to the past loparev et al. [4] on VZV Type method, 3 strains of Guangzhou in China were classified as M2, 3 strains in Beijing were classified as E-type; Ningbo area reported mainly J-type and M1-type epidemic [5], while Hefei

 Table 1: Summary on varicella outbreaks occurred from 2013 to 2017 in Yunyang country.

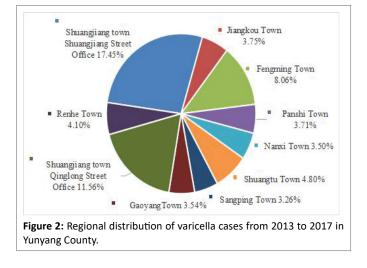
Number of Cases (cases)	Incidence (/100,000)	Clustered Epidemic Situations (reports)	Number of Clustered Cases (cases)
372	39.90	2	25
344	36.45	3	71
875	92.05	7	269
499	55.65	7	113
764	84.32	7	128
2854	61.67	26	606
	372 344 875 499 764	372         39.90           344         36.45           875         92.05           499         55.65           764         84.32	372         39.90         2           344         36.45         3           875         92.05         7           499         55.65         7           764         84.32         7

**Citation:** Wei J, Lihong M, Xueqin H (2018) Epidemiological Characteristics of Varicella in Yunyang County, Chongqing from 2013 to 2017. J Epidemiol Public Health Rev 3(2): dx.doi.org/10.16966/2471-8211.167

# 



**Figure 1:** The distribution of varicella cases from 2013 to 2017 in Yunyang County.



**Table 2**: The distribution of sex ratio of varicella cases from 2013 to 2017

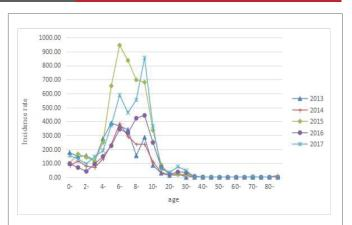
 in Yunyang district.

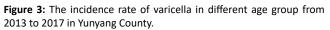
Sex		Numl	Constituent				
JEA	2013	2014	2015	2016	2017	Total	Ratio (%)
Male	215	181	484	266	388	1534	53.75
Female	157	163	391	233	376	1320	46.25
Total	372	344	875	499	764	2854	100.00

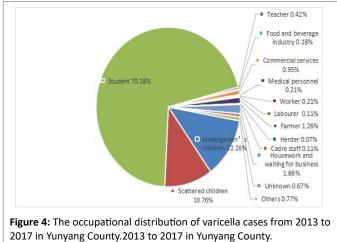
area detection was all J-type [6]. The VZV epidemic in Sichuan is similar to that in the southern regions such as Ningbo and Hefei, mainly for the clade2 type (J type), and one clade1 type (E1 type) is also detected there is no relevant detection technology in Yunyang at present.

# Vaccination schedule of included patients

In January, the child was given a vaccination card for the guardian. The varicella vaccine belongs to the second class vaccine. It follows the principle of self-funded and voluntary vaccination. If we need to get the varicella vaccine, we can consult the doctor of the inoculation unit; under the guidance of the doctor, strictly follow the instructions. The following is the vaccination schedule of included patients in Chongqing (Tables 3-5).







# **Discussion and Conclusion**

Varicella, an acute respiratory infectious disease commonly reported in children, is highly contagious and can easily cause epidemic outbreaks in gathering places especially at middle and primary schools, and preschools, which may seriously affect the teaching orders and children's physical and mental health [7]. Varicella in children was always neglected for its mild symptoms. However, inappropriate treatment may cause complications including pneumonia and encephalitis, and even death [8]. After the initial infection, varicellazoster virus continues to incubate in the nerve root, and be reactivated when the immunity of certain cells declined, and induce herpes zoster with evident local pain along the dermatomes [7]. Postherpetic neuralgia (PHN), is the most common complication of herpes zoster, and the morbidity tended to increase with the age, which would up to 50%-75% in people over 60 years old [9,10]. The age of onset of varicella in children is mainly under 6 years old, and the complications are most common with skin soft tissue infection (86.90%). Other common complications include liver damage, myocardial damage, encephalitis, electrolyte imbalance, pneumonia, etc. Most of the prognosis is good, and severe cases may have diffuse intravascular coagulation (DIC), multiple organ failure, and even death. Due to its long history and the severe pain, patients often suffer from symptoms including insomnia, anxiety and depression, which seriously affect their life quality [11]. Therefore, it is urgent to prevent and control the varicella for public health.

**Citation:** Wei J, Lihong M, Xueqin H (2018) Epidemiological Characteristics of Varicella in Yunyang County, Chongqing from 2013 to 2017. J Epidemiol Public Health Rev 3(2): dx.doi.org/10.16966/2471-8211.167

Age begin to vaccinate	Hepatitis B Vaccine (HBV)	Bacillus Calmette -Guerin Vaccine (BCG)	Oral Poliomyelitis Vaccine (OPV)	Diphtheria Pertussis Tetanus Vaccine (DPT)	Measles Rubella Vaccine (MRV)	Measles Mumps Rubella Vaccine (MMRV)	Encephalitis B Vaccine (EBV)	Meningococcus A Vaccine (MAV)	Meningococcus A&C Vaccine (MACV)	Hepatitis A Vaccine (HAV)	Diphtheria Tetanus Vaccine (DT)
Birth	>	>									
1month	~										
2months			~								
3months			~	~							
4months			~	>							
Smonths				~							
6months	~							٨			
8months					٨		>				
9m on ths								7			
1.5 years										~	
1.5 years $\sim 2$ years				٨		N					
2 years							>				
3years									~		
4 岁 4vears			~								
6 岁 6years									~		>

Table 3: Standard Schedule for Vaccines of First Group in Chongqing.

Journal of Epidemiology and Public Health Reviews

Open Access Journal

Citation: Wei J, Lihong M, Xueqin H (2018) Epidemiological Characteristics of Varicella in Yunyang County, Chongqing from 2013 to 2017. J Epidemiol Public Health Rev 3(2): dx.doi.org/10.16966/2471-8211.167

4

#### Table 4: Introduction for Vaccines of Second Group.

Vaccine name	Recommended population
HBV	Hepatitis B risk population other than newborns*
HIB	2 months-6 years
RVV	2 months-3 years
PCV-7	3 months-5 years
HAV	Susceptible population aged 1 and above
VZV	Susceptible population aged 1 and above
PPV23	High risk population over 2 years of age
HABV	Susceptible population aged 15 and above
FLU	Elderly persons aged 60 and over; suffering from chronic diseases, weak health, low immune function and other recommended vaccinations
RAB	<ol> <li>Any suspected contact with rabies virus</li> <li>One who is bitten, scratched, or licked by an animal.</li> <li>Staff at risk of biting or exposure to the virus in affected areas</li> </ol>

 Table 5: Chongqing Children's Plan Immunization Card.

	1.5 years old	1.5 ~ 2	years old	2 years old	3years old	4years old	6years	s old	<b>Recommended vaccine</b>			ine		
Vaccinati on date	HAV	MMR	DPT	EBV	MAV	OPV	MAC V	DT	HIB	VZV	RVV	FLU	PPV 23	РС V-7
year														
Day month														

Yunyang County, located in northeast of Chongqing, the heart of the Three Gorges Region and the vital node of Yangtze River Economic Zone, has high varicella incidence with its high population density. During the 2013-2017, the annually reported varicella incidence was 61.67/100,000, which was significantly higher than that in Jiangxi Province during 2009-2013(21.12/100,000) [12]; higher than that in Wuxi City, Jiangsu Province during 2011-2015, (51.44/100,000) [13]; slightly higher than that in Licheng District, Jinan City during 2006-2013 (61.62/100,000) [14]; lower than that in Guangzhou City during 2006-2012 (144.10/100,000) [15].

The incidence of varicella in Yunyang County presented two peaks of Spring (from May to June) and Winter (from November to December) [16-18], which is consistent with previous studies. This may be caused by the perfect environment for the spreading of respiratory infectious disease when students study at schools or kindergartens, or by suitable temperature for virus survival and transmission in these two seasons. 2404 cases were reported under 15 years old, accounting for 84.23% of the total with male to female ratio of 1.2:1; the total number of reported cases in middle school students, scattered children, and kindergarten children was 2660, accounting for 93.2% (2660/2584) of the total, which is consistent with the reports from Wujing District of Changzhou City during 2010-2014 [19], Tianjin during 2008-2012 [20], and Guangxi Province during 2011-2015 [21]. The varicella outbreak mainly focused on the east and west of Yunyang County, which may have resulted from the increased risk of infection due to crowded population.

Based on the analysis of varicella outbreaks, we found that school is still the main place for the varicella outbreak. 26 varicella cases in Yunyang County from 2013 to 2017 all occurred in schools and kindergartens, in which cases in rural schools and kindergartens accounts for 69.23% of the total. There may be two reasons [18]: (1) Varicella, as respiratory infectious disease, is more likely to spread and outbreak in schools and kindergartens with large number of susceptible population. (2) The mild initial symptoms of varicella may easily be ignored during school, which will cause faster spreading and even outbreaks. Therefore, the target population of varicella epidemic control in Yunyang County is mainly students in middle and primary schools and children in kindergartens. The varicella outbreak can be effectively prevented and controlled both in schools



and kindergartens if the incidence and risk of varicella can be lowered among these three groups.

Since varicella vaccine inoculation is the most effective way to prevent varicella, Chongqing has started the self-funded vaccination for school-aged children since 2002, and the coverage rate has increased year by year. However, at present, Chongqing mainly promotes the first injection of vaccination in early age children, and the vaccination rate in children above 5 years old is relatively low. Our study found that the susceptible population (5-14 years old) is facing dilemma between relatively low vaccination rate and period of most likely to be infected which suggests no effective prevention for them [16]. Instead of limiting vaccination within preschoolers, children (1-14 years old) should accept varicella vaccine inoculation and maintain high inoculation rate (85%-95%) in order to prevent varicella transmission [22].

In order to effectively prevent and control the incidence and prevalence of varicella in Yunyang County, suggestions were provided as follow: (1) The publicity and education of varicella knowledge should be strengthened, parents' awareness of varicella vaccine be improved, the vaccination rate of first injection of vaccination be improved, so as the resistance of susceptible populations be improved. (2) The institution should encourage parents to follow the vaccination plan. The child is vaccinated against varicella to increase the immunity of the child, thereby reducing the outbreak of the varicella epidemic. (3) The promotion and education of varicella prevention and control should be strengthened, and the living and learning environment of schools be improved for better ventilation, especially those in rural areas, so as to reduce the risk of varicella transmission and the incidence of varicella. (4) Discussion and implementation of the second injection of vaccination should be actively carried out to strengthen the immunity of children under 14 years old, and thus the public health will be well protected.

# References

- 1. Peng WW (2005) Infectious disease. The sixth edition. Beijing: People's Medical Publishing House, (in Chinese).
- 2. Ze WY (2001) Planned Immunology. The second edition. Shanghai Scientific and Technological Literature Press, 607-616.
- (2005-2013) General Office of Ministry of Culture of the People's Republic of China, Management Rules of National Public Health Emergency Information Report (Trial) [EB/OL].
- Loparev VN, Gonzalez A, Deleon-Carnes M, Tipples G, Fickenscher H, et al. (2004) Global identification of three major genotypes of varicella-zoster virus: longitudinal clustering and strategies for genotyping. J virol 15: 8349-8358.
- 5. Xu M, Li G, Xiang, et al. (2012) Genetic typing of varicella-zoster virus epidemic strain in Ningbo[J]. Chin J Public Health 28: 659-660.
- Jingjing Liu, Mingli Wang, Lin Gan, Sen Yang, Jason Chen (2009) Genotyping of clinical varicella-zoster virus isolates collected in China. J Clin Microbiol 47: 1418-1423.
- CUI Chang-hong LIU Min (2013) Research progress of varicella epidemiological features and prevention strategies[J]. Capital Journal of Public Health 7: 74-77.

- FU Jian, HE Han-qing, YAN Rui, et al. Epidemiological Study on the Incidence and Outbreak of Varicella in Zhejiang Province, 20072011[J]. Chin J Vaccines and Immuniz 19: 271-273.
- Yang Mei, Zhang Shao-Qing, Wu Yan-xia, et al. (2013) Relevant factors and interventions methods on postherpetic neuralgia[J]. Modern Preventive Medicine 40: 153-155.
- 10. PI Duobo, Shen Yingyan, Yue Jianning (2013) Clinical efficacy of paraspinal nerve root block combined with pregabalin in the treatment of postherpetic neuralgia[J]. Chinese Journal of Pain Medicine 127-128.
- 11. Gong Ying, Wang Zhengping (2010) Progress in Treatment of Postherpetic Neuralgia[J]. Shanghai Medical Journal 970-973.
- 12. Zhao Hong-Ping, Tu Qiu-feng, Song Li-xin (2015) Analysis of the epidemiological characteristics of varicella in Jiangxi between 2009 and 2013[J]. Modern Preventive Medicine 42: 3649-3651.
- Chen Shan-Hui, Shi Chao, Shi Ping, et al. (2016) Epidemiological Characteristics of Varicella in Wuxi, 2011-2015[J]. Modern Preventive Medicine 18: 043.
- WANG Chuang-xin, LI Quan-xia, ZHAO Yun, LI Min, Licheng District Center for Disease Control and Prevention in Jinan (2015) Epidemiological analysis of the varicella in Licheng District, Ji'nan City, 2006-2013[J]. Modern Preventive Medicine, Modern Preventive Medicine 42: 157-159.
- (2014) Epidemiological Characteristics of Varicella in Guangzhouu, 2006-2012[J]. Chinese Journal of Vaccines and Immunization 20: 450-453.
- Xu jiawei-Wang qing-Kuang shanshan (2015) Epidemiological Characteristics of Varicella in Chongqing- 2007-2013[J]. Journal of Preventive Medicine Information 5: 005.
- He Guo-Kuan, Zeng Xiang-Yue, Liang Zhi-qin, et al. (2014) Analysis for the epidemiological charateristics of varicella from 2008 to 2012 in Liwan district[J]. Progress in Microbiology and Immunology 42: 35-38.
- Li Jun, Shi Lu-Bin, Xiao Zhan-pei (2016) Analysis of epidemiological characteristics for varicella from 2009 to 2014 in Henan Province. Progress in Microbiology and Immunology 44: 53-56.
- Wu hui, pan Ying-zi, Zhou Yi-houg, et al. (2015) Epidemiological analysis of varicella epidemic in Wujin District, Changzhou City( 2010-2014). Journal of Public Health and Preventive Medicine 26: 22-25.
- 20. Li Lin, Chen Wei, Dong Xiao-chun, et al. (2014) Epidemiology of varicella in Tian Jin, 2008-2012[J]. Disease Surveillance 29: 120-123.
- FU Zhi, CAI Fuwen, HAN Shan, et al. (2017) Varicella Surveillance in Guangxi, (2011-2015)[J]. South China Journal of Preventive 43: 43-46.
- 22. Dworkin MS, Jennings CE, Roth-Thomas J, Lang JE, Stukenburg C, et al. (2002) An outbreak of varicella among children attending preschool and elementary school in Illinois[J]. Clinical infectious diseases 35: 102-104.